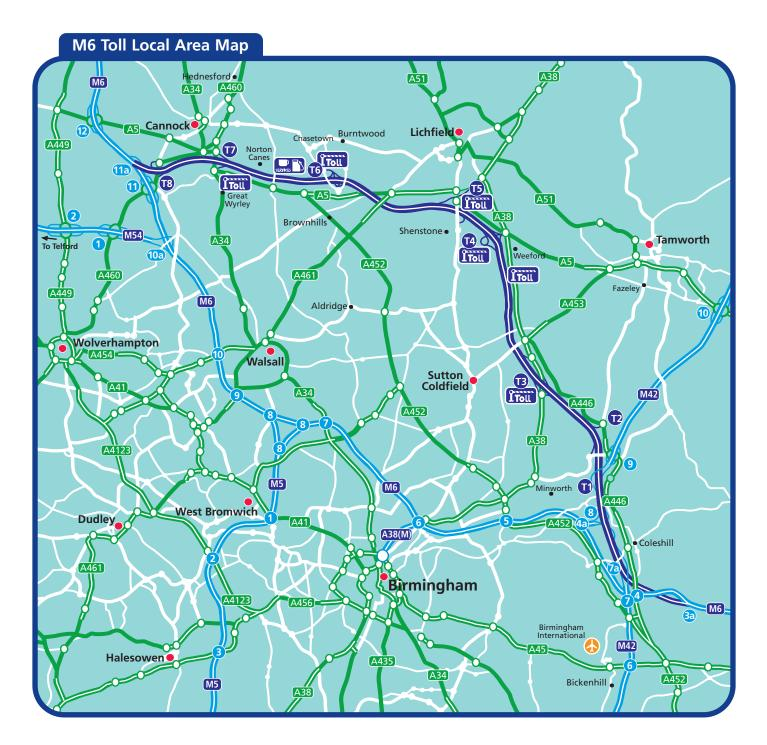
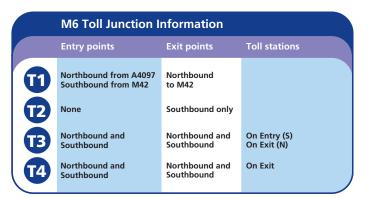


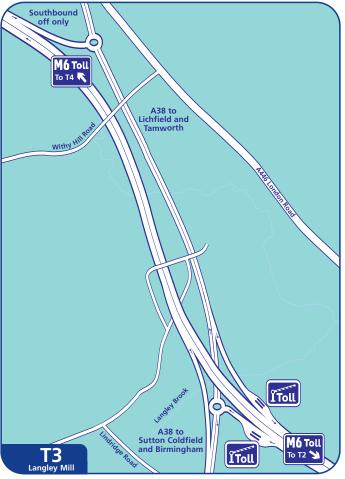
© Crown Copyright, Ordnance Survey 2004.

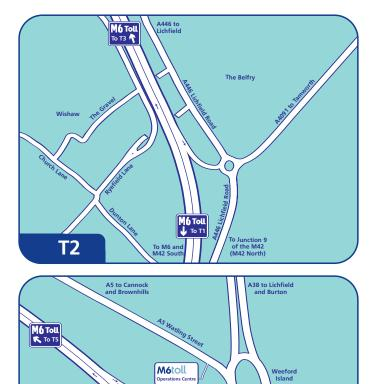


© Crown Copyright, Ordnance Survey 2004.









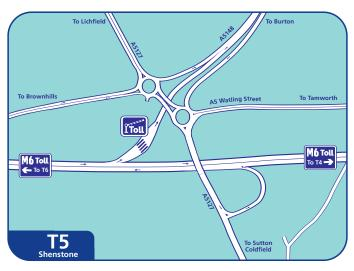
ÎToll

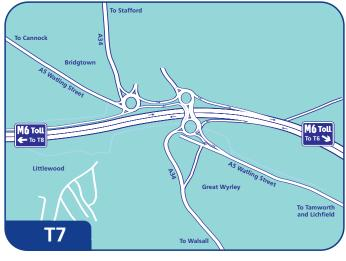
М6 тоц то тз 🌶

T4 Weeford Jur A5 to amworth

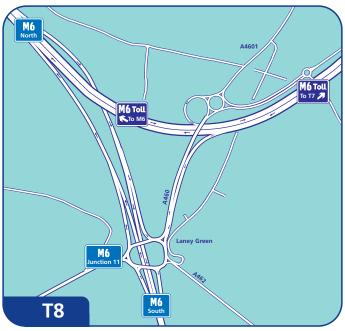
A38 to irmingham nd Coventry

	M6 Toll Junction Information		
	Entry points	Exit points	Toll stations
T	Northbound only	Southbound only	On Exit
T6	Southbound and Northbound	Southbound and Northbound	On Exit
T	Southbound only	Northbound only	
T 8	Southbound only	Northbound only	



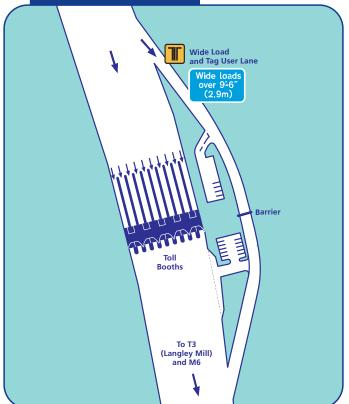






Great Wyrley Toll

Weeford Park Toll



Directions

Travelling from Liverpool

Follow M62 (East) and join M6 (South) at junction 21A. Join M6 Toll at merge with M6 (junction 11A).

Travelling from Manchester (North and East)

Follow M62 (West) and join M6 (South) at junction 21A. Join M6 Toll at merge with M6 (junction 11A).

Travelling from Manchester (South and West)

Follow M56 and join A556 (South) at junction 7. Follow A556 and join M6 (South) at junction 19. Join M6 Toll at merge with M6 (junction 11A).

Travelling from Leeds

Follow M62 (West) and join M6 (South) at junction 21A. Join M6 Toll at merge with M6 (junction 11A).

Travelling from Stoke

Join M6 (South) at junction 15. Join M6 Toll at merge with M6 (junction 11A).

Travelling from Telford

Follow M54 (East) and join A449 (towards Stafford) at junction 2. Follow A449 to junction with A5. Join A5 (towards Cannock). At next island join M6 (South) at junction 12. Join M6 Toll at merge with M6 (junction 11A).

Travelling from London

Follow M1 and join M6 at junction 19. Join M6 Toll at merge with M6 (junction 3A). Alternatively follow M40 and join M42 (North) at junction 3A. Follow M42 (North) to join M6 Toll at merge.

Travelling from Coventry

Join M6 (West) at junction 3. Join at merge with M6 (junction 3A).

Travelling from South/West Wales

Follow M4 (East) and join A449 at junction 24. Follow A449 then A40 towards Ross on Wye. Join M50 (North) at junction 4. Follow M50 to join M5 (North) at junction 8. Follow M5 to merge with M42 at junction 4A. Follow M42 (North) to join M6 Toll at merge.

Travelling from Dover and The Channel Ports

Follow M20 (North) to join M25 at junction 3. Follow M25 anti-clockwise to join M1 (North) at junction 21. Follow M1 and join M6 at junction 19. Join M6 Toll at merge with M6 (junction 3A).

Travelling from Scotland

Follow M74/A74 (M) to join M6 (South) at junction 44. Join M6 Toll at merge with M6 (junction 11A).